

Top 100 Pesticide Enterprises in China in 2024

The Tenth Edition
July 2024

Researched & Prepared by:

Kcomber Inc.
Copyright by Kcomber Inc.
Any publication, distribution or copying of the content in this report is prohibited.

Contents

Executive summary	1
Methodology	
1 Review of pesticide industry in China	
1.1 General situation of China's pesticide industry, 2023	5
1.2 Import and export of China's pesticide formulations, 2023	8
2 Overview of China's lists for Top pesticide players	12
2.1 Revenue analysis of China's top pesticide and pesticide formulation enterprise ranking	lists,
2019–2024	12
2.2 2024 Top pesticide players by sales revenue	15
3 2024 Top Pesticide Enterprises in China	20
3.1 China's Top 100 Pesticide Enterprises	20
3.2 Geographical distribution of Top 100 Pesticide Enterprises	27
4 2024 Top Pesticide Formulation Enterprises in China	30
4.1 China's Top 100 Pesticide Formulation Enterprises	30
4.2 Geographical distribution of Top 100 Pesticide Formulation Enterprises	36
5 China's Top crop protection brands in 2023	39
LIST OF TABLES	
Table 1.1-1 Output of pesticide technical in China by region in 2023	
Table 1.1-2 Output ranking of China's mainstream pesticide production areas, 2019–2023	
Table 1.2-1 Export volume and value of pesticide formulations in China by category, 2023 vs 2022	
Table 1.2-2 Import volume and value of pesticide formulations in China by category, 2023 vs 2022	
Table 1.2-3 Export volume and value of chemical pesticide in China by month, 2023	
Table 1.2-4 Import volume and value of chemical pesticide in China by month, 2023	
Table 2.1-1 Sales revenue of China's top 100 and top 10 pesticide enterpises, 2018–2023	
Table 2.1-2 Sales revenue of China's top 100 and top 10 pesticide formulation enterpises, 2018–2023	
Table 2.1-3 Number of enterprises by annual sales revenue, 2018–2023	
Table 2.2-1 Overlapping names in the two 2024 Top 100 Pesticide Enterprise Lists	
Table 2.2-2 New entrants in China Top 100 Pesticide Enterprise List, 2024	
Table 2.2-3 New entrants in China Top 100 Pesticide Formulation Enterprise List, 2024	
Table 3.1-1 List of 2024 China Top 100 Pesticide Enterprises	
Table 3.1-2 List of the pesticide enterprises with growth rate of annual revenue exceeding 50%, 2023	
Table 3.1-3 List of the pesticide enterprises with growth rate of annual revenue exceeding -50%, 2023	
Table 3.2-1 Revenue of 2024 China Top 100 Pesticide Enterprises by province/region, 2023	
Table 4.1-1 List of 2024 China Top 100 Pesticide Formulation Enterprises	
Table 4.1-2 List of the formulation enterprises with annual growth rate of revenue exceeding 50%, 202	3
Table 4.2-1 Revenue of 2024 China Top 100 Pesticide Formulation Enterprises by province/region, 20	23
Table 5-1 List of 2023 China Crop Protection Popular Herbicide Brands	
Table 5-2 List of 2023 China Crop Protection Popular Insecticide Brands	
Table 5-3 List of 2023 China Crop Protection Popular Fungicide Brands	
Table 5-4 List of 2023 China Crop Protection Popular Plant Growth Regulator Brands	
Table 5-5 List of 2023 China Crop Protection Popular Biopesticide Brands	

Table 5-6 List of 2023 China Crop Protection Blockbuster Possible Products

LIST OF FIGURES

- Figure 1.1-1 Output of chemical pesticide technical in China in 2019–2023
- Figure 1.1-2 Geographical distribution of output of chemical pesticide technical in China, 2023
- Figure 1.1-3 China Agrochemical Price Index (CAPI), 2023
- Figure 2.1-1 Entry threshold for China's top 100 pesticide enterprises, 2019–2024
- Figure 2.1-2 Entry threshold for China's top 100 pesticide formulation enterprises, 2019–2024
- Figure 3.1-1 Shares of pesticide revenue of major enterprises in the 2024 China Top 100 Pesticide Enterprise List, 2023
- Figure 3.2-1 Share of pesticide revenue of 2024 China Top 100 Pesticide Enterprises by province/region, 2023
- Figure 3.2-2 Number of 2024 Top 100 Pesticide Enterprises in China by province/region, 2023
- Figure 4.1-1 Shares of pesticide revenue of major enterprises in the 2024 China Top 100 Pesticide Formulation Enterprise List
- Figure 4.2-1 Share of revenue of 2024 China Top 100 Pesticide Formulation Enterprises by province/region, 2023
- Figure 4.2-2 Number of 2024 Top 100 Pesticide Formulation Enterprises in China by province/region, 2023

1. Introduction

In 2023, the global pesticide market was in a destocking stage, facing a huge shock not seen in over 30 years, with major pesticide/formulation companies experiencing a significant decline in sales revenue.

This report was about the top 100 pesticide/pesticide formulation lists released on 22 May by the China Crop Protection Industry Association. Combining the multi-layer data and information resources integrating the industry, the market and the enterprises, CCM made an in-depth interpretation on the lists to get an all-round understanding of the performance of the industry in 2023, which provides a reference for investors and business decision-makers.

Data & Business Intelligence

2. Approach for this report

The report is drafted by diverse methods as follows:

- Desk research

The sources of desk research are various, including published magazines, journals, government statistics, industrial statistics, customs statistics, association seminars as well as information from the Internet. A lot of work has gone into the compilation and analysis of the obtained information. When necessary, checks have been made with Chinese agrochemical players.

- Internet

CCM contacted with players in the domestic agrochemical industry through BXB websites and software as well as obtained registration information on the internet.

- Data processing and presentation

The data collected and compiled are sourced from:

√China Crop Protection Industry Association

√CCM's database

√Published articles in periodicals, magazines, journals and third-party databases

√Statistics from governments and international institutes

√Telephone interviews with domestic producers, joint ventures, service suppliers and governments

√Third-party data providers

√Comments from industrial experts

√Professional databases from other sources

√Information from the internet

The data from various sources have been combined and cross-checked to make this report as precise and scientific as possible. Throughout the process, a series of internal discussions were held in order to analyse the data and draw the conclusions.

Table A USD/CNY exchange rate, Jan. XXXX-Dec. XXXX

Source: CCM

- Unit

USD: US dollar, currency unit in the US

RMB: currency unit in China, also named Renminbi

Tonne: ton, equals to metric ton in this report

/t: per tonne

t/a: tonne per year, tonne/annum

www.cnchemicals.com

E-mail: econtact@cnchemicals.com

2

Table B Abbreviations and full names



3. Executive summary

On XX May, the XXXX top XXX enterprise lists based on agrochemical sales of pesticide/pesticide formulation enterprises were released, with the top XX accounting for XX% of the total sales in each list, reflecting a relatively high level of industry concentration. The total pesticide revenue and entry threshold of the XXXX China Top XXX Pesticide Enterprise List saw steep declines compared to XXXX, while the overall sales of the XXXX China Top XXX Pesticide Formulation Enterprise List marked a slight rise.

In the XXXX overview of China's leading pesticide companies, roughly XX% of the XXXX's revenue was generated by Jiangsu, Shandong, Zhejiang, and Hubei provinces. When it comes to formulations, Shandong, Jiangsu and Guangdong took the lead, contributing to half of the total income from these products in the same year. The XXXX sales for the top XXX pesticide companies saw a dip of XX.XX% compared to the previous year. Dominating the list were ADAMA Ltd., Shandong Weifang Rainbow Chemical Co., Ltd., and Jiangsu Yangnong Chemical Co., Ltd. The sales for the top XXX pesticide formulation companies experienced a modest uptick of X.XX%. Guangdong Zhongxun Agri-science Corporation, Shenzhen Noposion Crop Science Co., Ltd. and Bayer CropScience (China) Co., Ltd. secured the top spots in this segment.

4. What is in the report?

Note: Key data/information in this sample page is hidden, while in the report it is not.

...

1.1 General situation of China's pesticide industry, 2023

...

During XXXX, China's agrochemical industry saw increased yield, yet the pesticide technical and intermediate channels were saturated with inventory, plus the continued decreasing price of pesticide products in the market. These factors together contributed to the diminished profitability and reduced benefits in the industry.

According to the National Bureau of Statistics (NBS), the output of China's pesticide technical reached X,XXX,XXX tonnes (converted into XXX% AI) in XXXX, up by X.XX% YoY.

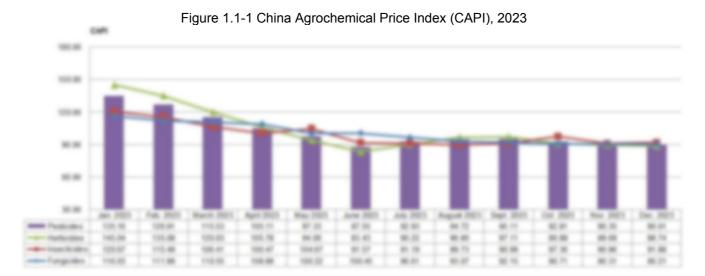
Table 1.1-1 Output of pesticide technical in China by region in 2023

No.	xxxxx	XXXXXX Output (converted into 100% AI), tonne	
Х	xxxxxxx xxxxxxx	xxxxxx	xxxxxx
Х	xxxxxx xxxxxxx	xxxxxx	xxxxxx
Х	xxxxxx xxxxxxx	xxxxxx	xxxxx
Х	xxxxxxx xxxxxxx	xxxxxx	xxxxxx
Х	xxxxx xxxxxxxx	xxxxxx	xxxxxx
Х	xxxxx xxxxxxxx	xxxxxx	xxxxxx
Х	xxxxxx xxx xxxxxxxx xxxxx	xxxxxx	xxxxxx
Х	xxxxx xxxxxxxx	xxxxxx	xxxxxx
Х	xxxx xxxxxxx	xxxxx	xxxxxx
XX	xxxxx xxxxxxx xxxxxxx xxxxxx	xxxxx	xxxxxx

xxxxx		xxxxxxxx	xxxxx
XX	xxxxxx	xxxxxx	×
XX	xxxxx xxxxxxxx	xxxxxx	XXXXXX
XX	xxxxxx xxxxxxx	xxxxxx	xxxxxxx
xx	XXXXXXX XXXXXX XXXXXXXXX XXXXXX	xxxxxx	xxxxxx
xx	xxxxxxxx xxxxxxx	xxxxxx	xxxxxx
XX	xxxxxxx xxxxxxx	xxxxxx	xxxxx
xx	xxxxx xxxxxxxx	xxxxxx	xxxxxx
XX	xxxxx xxxxxxxx	xxxxxx	xxxxxx

Source:NBS and CCM

...



Note:CAPI is a pesticide price index based on the weighted average transaction price of actual orders produced by enterprises, as published by the CCPIA.

Source: China Crop Protection Industry Association (CCPIA)

1.2 Import and export of China's pesticide formulations, 2023

Affected by slumps in price, the XXXX export of China's pesticide formulations kept growing with a significant drop in value. According to China Customs, the non-retail and retail packaged pesticide formulations (including herbicides, insecticides and fungicides) reached a total of X.XX million tonnes

(actual volume, the same hereinafter), up by XX.XX% YoY. The goods generated a total value of USDX.XX billion, down by XX.XX% YoY.

. . .

2.1 Revenue analysis of China's top pesticide and pesticide formulation enterprise ranking lists, 2019–2024

. . .

-Entry threshold for China's top XXX pesticide formulation enterprises, XXXX-XXXX

...

2.2 2024 Top pesticide players by sales revenue

...

-New entrants to the pesticide and pesticide formulation lists

Compared to the XXXX pesticide list, seven enterprises including Inner Mongolia Join Dream Jiaruimi Fine Chemicals Co., Ltd., Anhui Chaonong High-tech Chemical Co., Ltd. and Jiangsu Tuoqiu Agriculture Chemical Co., Ltd. newly entered the top XXX pesticide list in XXXX. These new entrants mainly concentrated in the back half of the list, with a ranking span of XX–XXX, indicating a relatively stable competition pattern in the market.

- - -

In XXXX, Bayer CropScience (China) Co., Ltd. (Bayer China), Shandong Kesaijinong Biological Engineering Co., Ltd. (Shandong Kesaijinong), Anhui Jadesheen Biotech Co., Ltd. (Anhui Jadesheen) and other XX enterprises broke into the top XXX pesticide formulation list. Bayer China, in particular, claimed the third place in the list, and Shandong Kesaijinong and Anhui Jadesheen secured the XXnd and XXrd

place respectively. The rankings of the new entrants in the pesticide formulation list ranged from X–XX, emphasising a higher level of dynamism and competition in the pesticide formulation market.

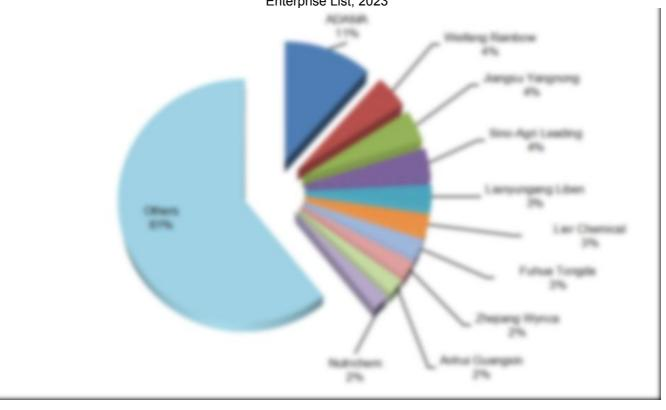
...

3.1 China's Top 100 Pesticide Enterprises

•••

Figure 3.1-1 Shares of pesticide revenue of major enterprises in the 2024 China Top 100 Pesticide

Enterprise List, 2023



Note:Due to rounding, the total share may not equal 100%. Source:CCM

In terms of annual growth, in the XXXX list, the growth rate of total revenue has decreased significantly. Compared with XXXX, only one enterprise has a growth rate of more than XX%, which is XX fewer than last year. On the other hand, four enterprises registered a -XX percent growth rate.

• • •

4.1 China's Top 100 Pesticide Formulation Enterprises

In terms of annual growth, two formulation enterprises reported XX%+ increases in sales in XXXX, a number decreasing by X compared with XXXX. They were Anyang Ruipu Agrochemical Co., Ltd. (sales up by XX.XX% year on year, ranking up by XX) and Anhui Chaonong High-tech Chemical Co., Ltd. (sales up by XX.XX% year on year, ranking up by XX).

Table 4.1-1 List of the formulation enterprises with annual growth rate of revenue exceeding 50%, 2023

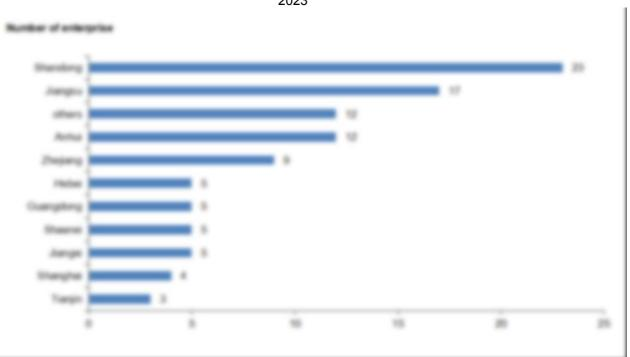
	lo. Enterprise	YoY Change		Pesticide revenue in 2023		Ranking	
No.		based on USD	based on RMB	million USD	million RMB	Ranking in 2024	Ranking change
Х	XXXXXX XXXXX XXXXXXXXXXXX XXXX XXXX	xxxxx	xxxxxx	XX	XXX	XX	xx
х	XXXXX XXXXXXXX XXXXXXXXX XXXXXXXX XXXX XXXX	xxxxxx	xxxxxx	xxx	xxx	xx	xx

Source: CCPIA & CCM

4.2 Geographical distribution of Top 100 Pesticide Formulation Enterprises

Analysis of the geographical distribution of XXXX China Top XXX pesticide enterprises shows that, the top XX formulation enterprises account for XX% of the total pesticide revenue, and the top three provinces by pesticide sales in XXXX are Shandong Province with USDX.XX billion (RMBXX.XX billion, =XX% of the total), Jiangsu Province with USDX.XX billion (RMBXX.XX billion, =XX% of the total) and Guangdong Province with USDX.XX billion (RMBXX.XX billion, =XX% of the total), which represents half of total pesticide revenue of the top XXX enterprises.

Figure 4.2-1 Number of 2024 Top 100 Pesticide Formulation Enterprises in China by province/region, 2023



Source: CCPIA & CCM

5 China's Top crop protection brands in 2023

Since XXXX, the China Crop Protection Industry Association (CCPIA) has selected and awarded China Crop Protection Popular Pesticide Brands based on multiple factors such as market sales, brand value, market share and product performance. These lists could not only reflect the market demand and development potential of the pesticide products, but also play an important role in measuring the strength of domestic products and predicting the domestic market. The list of popular pesticide brands in China in XXXX represents XX products made by XX enterprises, covering XX fungicide products, XX insecticide products, XX herbicide products, XX plant growth regulator products, XX biopesticide products, and XX blockbuster possible products

Table 5-1 List of 2023 China Crop Protection Popular Fungicide Brands

No.	Enterprise	Brand	Active ingredient	Content	Туре
х	XXXXXXX XXXXX XXXX XXXXXX XXXX XXXX	XXXXXX	Metalaxyl-M·Azoxystrobin	xxxx	xx
Х	xxxx xxxxxxx xxxx	xxxxx	Pyraclostrobin·Fluxapyroxad	XXXXX	xx

	xxxx				
Х	XXXXXX XXXXXXX XXXXXXXX XXXXXXX XXXX XXXX	xxxxxxx	Prothioconazole·Tebuconazole	xxx	xx
Х	XXXXX XXXXXXXXXXXXXXXXXXXXXXXXXXXXXXXX	xxxxxx	xxxxxxxx	xxxxx	xx
х	XXXXXXXX XXXXXXX XXXXXXXXXXX XXXX XXXX	xxxxxxx xxxxxxxxx	Pyraclostrobin·Epoxiconazole	xxx	xx
Х	xxx xxxxxxx xxxx	xxxxxxxxx	Metalaxyl·lpconazole	xxxxx	xx
Х	XXXXXXX XXXXXXXX XXXXXXXX XXXXXXXX XXXX XXXX	xxxxxx	Tebuconazole·Phenamacril	xxx xxx	xx
х	XXXXX XXXXXX XXXXXXXXXXXX XXXX XXXXX	xxxxxx	Benzisothiazolinone·Tebuconazole	xxx	xx
х	XXXXXXX XXXXXXXX XXXXXXXXXXXXXXXXXXXXX	xxxxx	Tebuconazole·Trifloxystrobin	xxx	xx
XX	XXXXXXXX XXXXXXX XXXXXXXXXXXXX XXXX XXXX	xxxxxxx	Pyraclostrobin Epoxiconazole	xxx	xx
xx	xxxxxxx xxxxxxxx xxxxxxx xxxx xxxx	xxxxxx	xxxxxxx	xxx	xx
xx	XXXXXXXX XXXXXX XXXXXXXX XXXX XXXX	xxxxxx	xxxxxxxxxx xxxxx	xxx	xx
xx	XXXXXXX XXXX XXXXXXX XXXX	xxxxxxxx xxxxx	xxxxxxxxxx	xxx xxx	xx
XX	XXXXXXXX XXXXXX XXXXXXXXXXXXXXXX	xxxxxxxxx	xxxxxxxxxx	xxx	xx

XX	XXXXXXXX XXXXX XXXXXXXXX X XXXXXXXXX XXXX XXXX	xxxxxxxx	Hymexazol·Metalaxyl-M	xxx	xx
xx	XXXXXXX XXXXXX XXXXXXXXXXXX XXXX XXXX	xxxxx	xxxxxxxxxx	XXX	xx
XX	XXXXXXXX XXXXXXX XXXX XXXXXX XXXX XXXXX	xxxxxx	Metalaxyl-M·Fludioxonil·Azoxystrobin	xxx	xxxx
XX	xxxxxxx xxxxxxxxxxx xxxxxxxxxxxxxxxxxx	xxxxxxx	Kasugamycin·Oligosaccharins	xxx	xx
XX	xxxxxxx xxxxxxxxxxxx xxx xxxx xxxxxxx xxxxxx	xxxxx	Epoxiconazole·Fenaminstrobin	xxx	xx
xx	XXXXXXX XXXXXXXX XXXXXXXXXXXXXXX XXXXXX	xxxxxx	Tebuconazole·Trifloxystrobin	xxx	xx

Note:1. Xi'an Hytech Agrochemicals Co., Ltd. refers to Shaanxi Xidahuate Co., Ltd. in the previous issue. 2. Shenzhen Noposion Crop Science Co., Ltd. refers to Shenzhen Noposion Agrochemicals Co., Ltd. in the previous issue.3. "FSC" here stands for flowable concentrate for seed coating.

Source: CCPIA & CCM

• • •

If you want more information, please feel free to contact us

Tel: +86-20-37616606 Fax: +86-20-37616968

Email:econtact@cnchemicals.com